DO NOT SCALE FROM THIS DRAWING. USE FIGURED DIMENSIONS IN ALL CASES. VERIFY DIMENSIONS ON SITE AND REPORT ANY DISCREPANCIES TO THE ARCHITECTS IMMEDIATELY. THIS DRAWING TO BE READ IN CONJUNCTION WITH THE ARCHITECTS SPECIFICATION, FIRE CERTIFICATE, DAC, OTHER CONSULTANTS ISSUED DRAWINGS AND REPORTS. CONTRACTOR IS RESPONSIBLE FOR:
1. ALL DIMENSIONS, QUANTITIES AND PERFORMANCE REQUIREMENTS TO BE CONFIRMED ON SITE
2. ALL INFORMATION THAT PERTAINS SOLELY TO THE FABRICATION PROCESSES OR TO THE COORDINATION OF THE WORK OF ALL TRADES
3. ALL COORDINATION OF THE WORK OF ALL TRADES
4. ASSURING CONSISTENCY WITH THE CONTRACT DOCUMENTS
© THIS DRAWING IS COPYRIGHT AND MAY ONLY BE REPRODUCED WITH THE ARCHITECTS PERMISSION.

GENERAL ELEVATION A

GENERAL ELEVATION B

GENERAL ELEVATION L

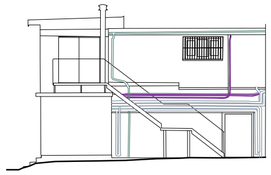

GENERAL ELEVATION K

GENERAL ELEVATION C

GENERAL ELEVATION D

GENERAL ELEVATION E

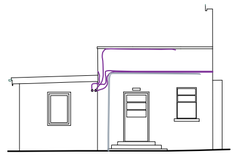

GENERAL ELEVATION F

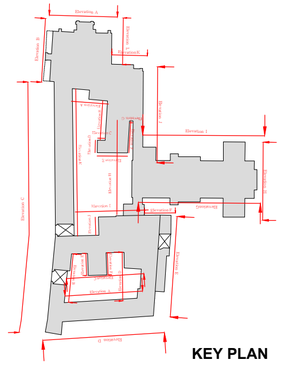

KEY PLAN

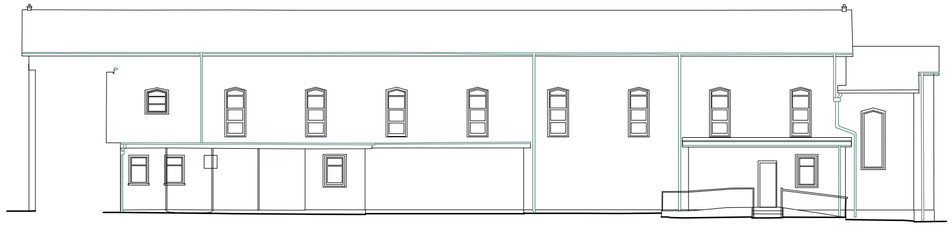

GENERAL ELEVATION G

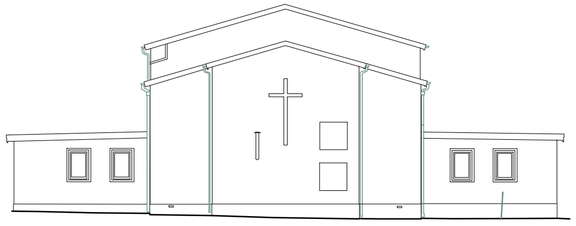

GENERAL ELEVATION H

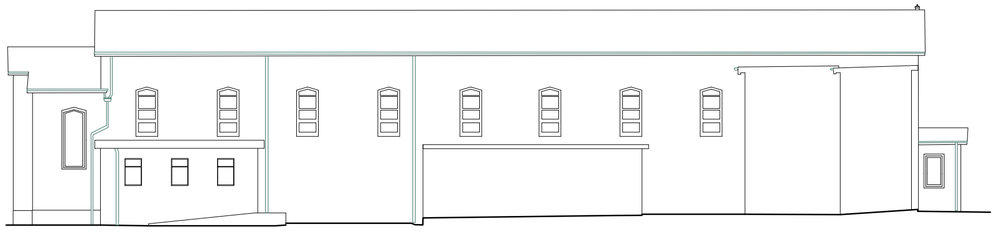

GENERAL ELEVATION I

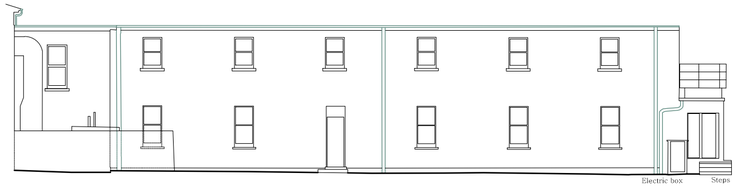

GENERAL ELEVATION J

REV	DTE	DRN	ISSUE

architecture+urbanism
Reddy Architecture + Urbanism
Dublin Office,
Dartry Mills, Dartry Road, Dublin 6.
T: +353 (0)1 4987000
W: www.reddyarchitecture.com
E: info@reddyarchitecture.com

SURVEY

JOB
UCD STUDENT RESIDENCES MASTERPLAN

CLIENT
UCD

DRAWING
ROEBUCK CASTLE
GENERAL ELEVATIONS

DATE	August 2016	SCALE	1:200 @ A2
DRN.	I RICINSCHI	CHECKED	R KEANE

JOB NO.	DWG NO.	REVISION
15-052	055	

ORIGINAL SHEET SIZE = A2