

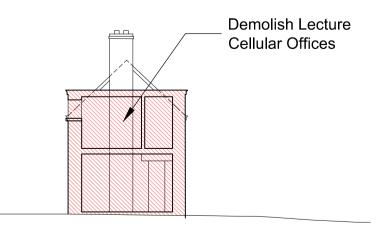
ROEBUCK CASTLE STABLES EXISTING (WEST) SIDE ELEVATION B PROPOSED DEMOLITION WORKS SCALE 1:200

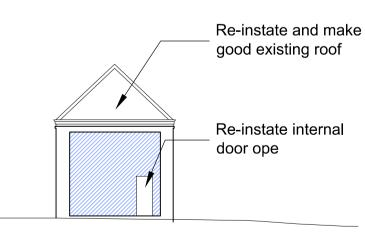
ROEBUCK CASTLE STABLES EXISTING (WEST) SIDE ELEVATION C PROPOSED DEMOLITION WORKS SCALE 1:200



ROEBUCK CASTLE STABLES SIDE (WEST) ELEVATION B PROPOSED RE-INSTATEMENT WORKS SCALE 1:200

ROEBUCK CASTLE STABLES SIDE (WEST) ELEVATION C PROPOSED RE-INSTATEMENT WORKS & SCHEME INTERFACE SCALE 1:200



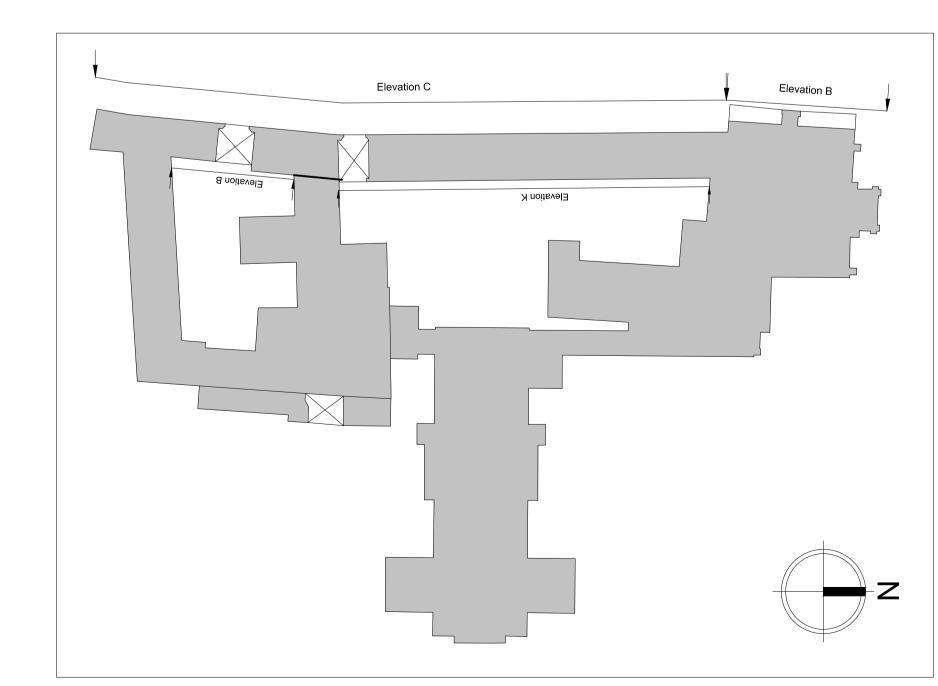


ROEBUCK CASTLE STABLES ARCHWAY CROSS SECTION EXISTING COURTYARD CROSS SECTION PROPOSED DEMOLITION WORKS SCALE 1:200

ROEBUCK CASTLE STABLES ARCHWAY CROSS SECTION COURTYARD CROSS SECTION PROPOSED WORKS SCALE 1:200

ROEBUCK CASTLE STABLES EXISTING (WEST) SIDE ELEVATION C PROPOSED DEMOLITION WORKS SCALE 1:200

ROEBUCK CASTLE STABLES SIDE (WEST) ELEVATION C PROPOSED SCHEME SCALE 1:200



ROEBUCK CASTLE ELEVATION KEYPLAN SCALE 1:500

